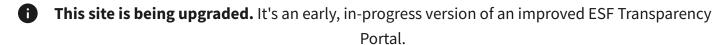
An official website of the United States government Here's how you know



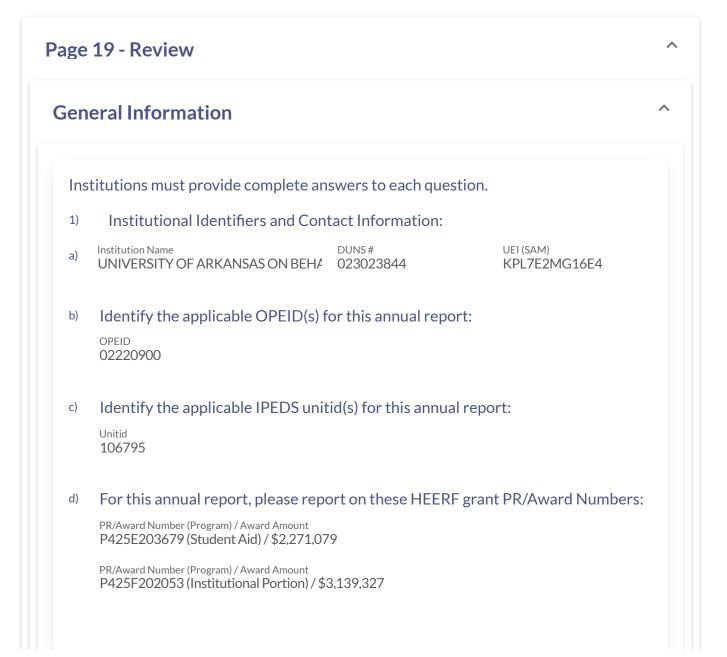


ESF / ESF Reporting / HEER - 023023844 - Year Four - Page 19 - Review

HEER

Recipient Reporting Data Collection -Year Four

Submitted: Johnson, Charlotte - 6/24/2024, 4:00:54 PM



PR/Award Number (Program) / Award Amount P425L200397 (Minority Serving Institutions) / \$296,936

PR/Award Number (Program) / Award Amount P425S210118 (Supplemental Assistance to Institutions of Higher Education) / \$429,731

PR/Award Number (Program) / Award Amount
P425T220225 (Supplemental Support under A

& III funds available prior to the end of
the reporting period, making this your
final annual report?



If your institution did not expend all available HEERF grant funds by the end of the reporting period, and will not have any HEERF expenditures to report after the current reporting period (including, for example, because funds have expired), please respond "YES" indicating that this will be your final annual report.

Websites

- 3) Reporting on institution websites:
 - a) HEERF quarterly reporting webpage URL:

Quarterly Reporting URL https://www.cccua.edu/about-ua-cossatot/ua-cossatot-cares-grant.html

b) Student and Institutional Portion Reporting: Provide all active website URLs posted by your campus, or by the institution on behalf of your campus(es), as required by the public posting requirement from the May 13, 2021 notice in the Federal Register² for the student and institutional portion including any active URLs that provide archived information.³

Student and Institutional Portion URL

https://www.cccua.edu/about-ua-cossatot/ua-cossatot-cares-grant.html

³Include active landing/portal page(s) for quarterly reporting webpage(s). In addition, report any active quarterly reporting webpage(s) not referenced or linked from landing or portal pages including those that were published prior to quarterly reporting guidance

(https://www2.ed.gov/about/offices/list/ope/heerfquarterlyreport2022.pdf)

How Aid Helped

^

²See https://www.federalregister.gov/d/2021-10196

4) How has HEERF helped your institution and your student	4)	How has HEER	helped you	r institution	and your	students
---	----	--------------	------------	---------------	----------	----------

a) HEERF enabled my institution to continue offering planned programs (i.e., programs of study listed in our course catalog) that were at risk of discontinuation due to pandemic-related factors

Strongly disagree	Disagree	Neutral	Agree	Strongly agree	N/A	Unable to Determine
-------------------	----------	---------	-------	----------------	-----	---------------------

b) HEERF enabled my institution to keep student net prices similar to prepandemic levels

Net price refers to costs covered by students and their families and is calculated by adding tuition, fees, books, supplies, and living costs and subtracting grant and/or scholarship aid (e.g., Pell grants, school-based grants, merit scholarships)

c) HEERF enabled my institution to keep students enrolled by providing them with electronic devices and Internet access

Strongly disagree Disagree	isagree Neutral	Agree Strongl	y agree N/A	Unable to Determine
----------------------------	-----------------	---------------	-------------	---------------------

d) HEERF enabled my institution to keep students enrolled who were at risk of dropping out due to pandemic-related factors by providing direct financial support to students

e) HEERF enabled my institution to keep faculty, staff, employees, and contractors at full salary levels who were at risk of unemployment due to pandemic-related factors

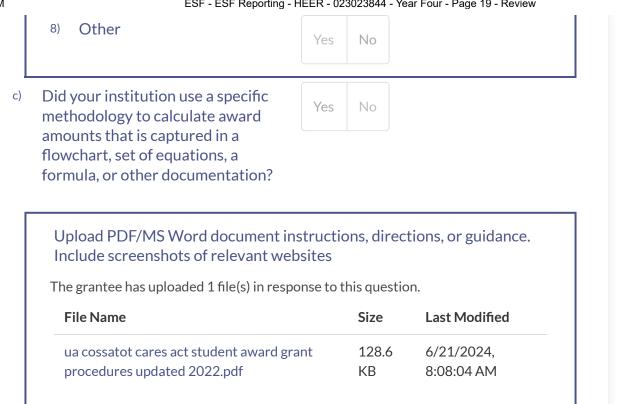
Strongly disagree	Disagree	Neutral	Agree	Strongly agree	N/A	Unable to Determine
-------------------	----------	---------	-------	----------------	-----	---------------------

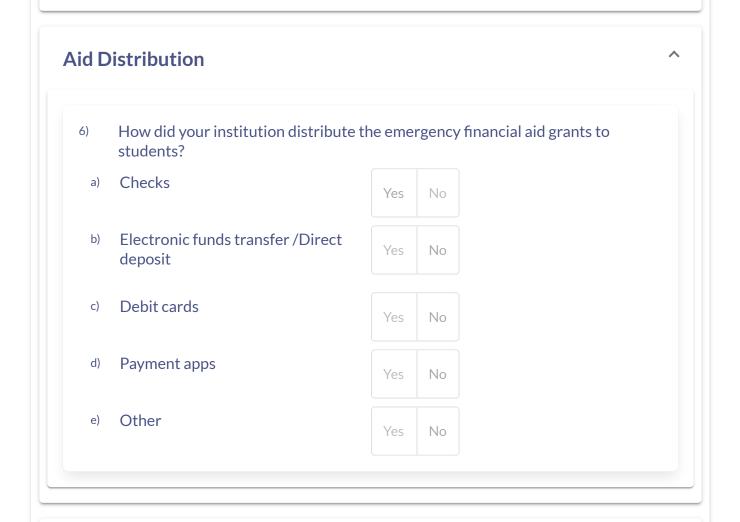
f) HEERF enabled my institution to purchase COVID tests, health screening, and the healthcare needed to help students and faculty

Strongly disagree	Disagree	Neutral	Agree	Strongly agree	N/A	Unable to Determine
-------------------	----------	---------	-------	----------------	-----	---------------------

Aid Determination

5) How did your institution determine which students received emergency financial aid grants to students and how much each student would receive? Please indicate if any of the following strategies were used at least once during the reporting period Did you ask students to apply for Yes No funds? Did you use that application to Yes No determine the amount of a student's emergency financial aid grant? Did you use any institutional Yes No administrative data (pre-existing data that did not come from a HEERF-specific application form) in determining the amount of funds awarded to students? Which of these student factors did you prioritize in the grant i) determination process? 1) Enrollment intensity (i.e., full-Yes No time/part-time status, number of credits the student is taking, etc.) Location (i.e., branch campus) Yes No 3) Pell Grant eligibility Yes No **FAFSA** data elements Yes No On-campus/distance education Yes No status On-campus/off-campus living Yes No arrangements Academic level Yes No





Emergency Grants - Guidance

7) Did your institution provide any instructions, directions, or guidance to students (e.g., FAQs) about the emergency financial aid grants upon disbursement?



Upload PDF/MS Word document instructions, directions, or guidance. Include screenshots of relevant websites

The grantee has uploaded 1 file(s) in response to this question.

File Name	Size	Last Modified
what is the ua cossatot cares grant updated 2022.pdf	46.5 KB	6/21/2024, 8:11:13 AM

Emergency Grants - Counts, Student, and Institution Funds

- ^
- What percentage of students received emergency grants and how much did students receive in emergency grants by fund type and student type?

 Note: Institutions must provide complete answers to each question.
- a) Complete the following table:

When IPEDS definitions apply (categories labeled with "(IPEDS categories)" in the form), use the same category for each student that is used to report to IPEDS. For the second and third annual HEERF reports (reporting on calendar years 2021 and 2022 in early 2022 and early 2023 respectively), if a student is not reported to IPEDS, for example because they are not enrolled for credit in courses that could lead to an award, then report that student under "Students not categorized in IPEDS." In the fourth, and fifth annual HEERF reports "Students not categorized in IPEDS" will no longer be an option in the form and institutions will need to track all of their students (regardless of if they would be included in IPEDS enrollment counts) and categorize them using the IPEDS classification methodology

Emergency Financial Aid Grants Awarded to Students: Report only disbursements related to Emergency Financial Aid Grants including using those grants to satisfy outstanding accounts. Any disbursements unrelated to Emergency Financial Aid Grants should not be included in the reported expenditures

	Undergraduate ₆ full-time ₈ Pell grant recipients ₉	Undergraduate ₆ full-time ₈ Non- Pell grant recipients ₁₀	Undergraduate ₆ part-time Pell grant recipients	Undergraduate ₆ part-time Non- Pell grant recipients	Gra full reci
--	--	--	---	---	---------------------

	Undergraduate ₆ full-time ₈ Pell grant recipients ₉	Undergraduate ₆ full-time ₈ Non- Pell grant recipients ₁₀	Undergraduate ₆ part-time Pell grant recipients	Undergraduate ₆ part-time Non- Pell grant recipients	Gra full reci
Number of Students How many students were enrolled? (unduplicated count for the reporting period)	Number	Number	Number	Number	Numb [©]
	446	380	172	898	O
Number of HEERF Student Recipients - Emergency Grants to Students (unduplicated) How many students received HEERF emergency financial aid grants? (unduplicated across all HEERF sections)	Number	Number	Number	Number	Numb
	103	84	56	45	O
HEERF (a)(1) Student Aid Portion Amount Disbursed What was the amount disbursed directly to students as Emergency	Amount \$ 0.00	Amount \$0.00	Amount \$ 0.00	Amount \$0.00	Amoui \$ 0.00

		1			
	Undergraduate ₆ full-time ₈ Pell grant recipients ₉	Undergraduate ₆ full-time ₈ Non- Pell grant recipients ₁₀	Undergraduate ₆ part-time Pell grant recipients	Undergraduate ₆ part-time Non- Pell grant recipients	Gra full reci
Financial Aid Grants?					
HEERF (a)(1) Student Aid Portion Amount Disbursed What was the amount of Emergency Financial Aid Grants applied to satisfy student's outstanding account balance upon receiving affirmative written consent from students to do so? If funds were not used for this purpose, report \$0. Include only amounts that benefited students who directly received Emergency Financial Aid Grants.	Amount \$0.00	Amount \$ 0.00	Amount \$ 0.00	Amount \$ 0.00	Amoui \$ 0.0
HEERF (a)(1) Institutional Portion Amount Disbursed	Amount \$ 0.00	Amount \$ 0.00	Amount \$ 0.00	Amount \$ 0.00	Amoui \$ 0.0

	Undergraduate ₆ full-time ₈ Pell grant recipients ₉	Undergraduate ₆ full-time ₈ Non- Pell grant recipients ₁₀	Undergraduate ₆ part-time Pell grant recipients	Undergraduate ₆ part-time Non- Pell grant recipients	Gra full reci
What was the amount disbursed directly to students as Emergency Financial Aid Grants?					
HEERF (a)(1) Institutional Portion Amount Disbursed What was the amount of Emergency Financial Aid Grants applied to satisfy student's outstanding account balances upon receiving affirmative written consent from students to do so? If funds were not used for this purpose, report \$0. Include only amounts that benefited students who directly received	Amount \$ 0.00	Amount \$ 0.00	Amount \$ 0.00	Amount \$ 0.00	Amoui \$ 0.0

	Undergraduate ₆ full-time ₈ Pell grant recipients ₉	Undergraduate ₆ full-time ₈ Non- Pell grant recipients ₁₀	Undergraduate ₆ part-time Pell grant recipients	Undergraduate ₆ part-time Non- Pell grant recipients	Gra full reci
Emergency					
Financial Aid					
Grants.					
If funds were used					
to discharge					
account balances					
as lost revenue					
using institutional					
funds without					
affirmative written					
consent, do not					
report here, report in 9b as unpaid					
student accounts					
receivable or other					
student account					
debts.					

⁶For students in both undergraduate and graduate categories, classify as a graduate student.

Emergency Grants - (a)(2), (a)(3), and (a)(4) Funds

8) What percentage of students received emergency grants and how much did students receive in emergency grants by fund type and student type?

Note: Institutions must provide complete answers to each question.

a) Complete the following table:

When IPEDS definitions apply (categories labeled with "(IPEDS categories)" in the form), use the same category for each student that is used to report to IPEDS. For the second and third annual HEERF reports (reporting on calendar years 2021 and 2022 in early 2022 and early 2023 respectively), if a student is not reported to IPEDS, for example because they are not enrolled for credit in courses that could lead to an award, then report that student under "Students not categorized in IPEDS." In the fourth, and fifth annual HEERF

⁷Students that are not considered undergraduate or graduate students, for example, non-credit students.

⁸For students who had multiple enrollment intensities, classify as full-time.

⁹Designate the student as a Pell grant recipient if the student was a Pell grant recipient at any time within the applicable reporting period.

¹⁰Includes non-FAFSA filers.

reports "Students not categorized in IPEDS" will no longer be an option in the form and institutions will need to track all of their students (regardless of if they would be included in IPEDS enrollment counts) and categorize them using the IPEDS classification methodology

Emergency Financial Aid Grants Awarded to Students: Report only disbursements related to Emergency Financial Aid Grants including using those grants to satisfy outstanding accounts. Any disbursements unrelated to Emergency Financial Aid Grants should not be included in the reported expenditures

	Undergraduate ₆ full-time ₈ Pell grant recipients ₉	Undergraduate ₆ full-time ₈ Non- Pell grant recipients ₁₀	Undergraduate ₆ part-time Pell grant recipients	Undergraduate ₆ part-time Non- Pell grant recipients	Gradua full-tin recipier
HEERF (a)(2) Amount Disbursed (HBCUs, TCCUs, MSIs, and SIP) What was the amount disbursed directly to students as Emergency Financial Aid Grants? If funds were not used for this purpose, report \$0.	Amount	Amount	Amount	Amount	Amount
	\$ 0.00	\$0.00	\$0.00	\$0.00	\$ 0.00
HEERF (a)(2) Amount Disbursed (HBCUs, TCCUs, MSIs, and SIP) What was the amount of Emergency Financial Aid Grants applied to satisfy	Amount	Amount	Amount	Amount	Amount
	\$ 0.00	\$ 0.00	\$ 0.00	\$0.00	\$ 0.00

	Undergraduate ₆ full-time ₈ Pell grant recipients ₉	Undergraduate ₆ full-time ₈ Non- Pell grant recipients ₁₀	Undergraduate ₆ part-time Pell grant recipients	Undergraduate ₆ part-time Non- Pell grant recipients	Gradua full-tir recipie
student's					
outstanding					
account					
balances					
upon					
receiving					
affirmative					
written					
consent					
from					
students to					
do so? If					
funds were					
not used					
for this					
purpose,					
report \$0.					
Include					
only					
amounts					
that					
benefited					
students					
who					
directly					
received					
Emergency					
Financial					
Aid Grants.					
If funds were					
used to					
discharge					
account					
balances as lost					
revenue using institutional					
funds without					
affirmative					
written consent,					
do not report					
here, report in 9b					

	Undergraduate ₆ full-time ₈ Pell grant recipients ₉	Undergraduate ₆ full-time ₈ Non- Pell grant recipients ₁₀	Undergraduate ₆ part-time Pell grant recipients	Undergraduate ₆ part-time Non- Pell grant recipients	Gradua full-tim recipier
as unpaid student accounts receivable or other student account debts.				•	
HEERF (a)(3) Amount Disbursed (FIPSE,SAIHE, & SSARP) ¹³ What was the amount disbursed directly to students as Emergency Financial Aid Grants? If funds were not used for this purpose, report \$0.	Amount \$ 51,575.00	Amount \$42,200.00	Amount \$ 27,775.00	Amount \$ 22,720.00	Amount \$ 0.00
HEERF (a)(3) Amount Disbursed (FIPSE,SAIHE, & SSARP) ¹³ What was the amount of Emergency Financial Aid Grants applied to satisfy student's outstanding account	Amount \$ 0.00	Amount \$0.00	Amount \$0.00	Amount \$ 0.00	Amount \$ 0.00

	Undergraduate ₆ full-time ₈ Pell grant recipients ₉	Undergraduate ₆ full-time ₈ Non- Pell grant recipients ₁₀	Undergraduate ₆ part-time Pell grant recipients	Undergraduate ₆ part-time Non- Pell grant recipients	Gradua full-tir recipie
balances					
upon					
receiving					
affirmative					
written					
consent					
from					
students to					
do so?					
If funds					
were not					
used for					
this					
purpose,					
report \$0.					
Include					
only					
amounts					
that					
benefited					
students					
who					
directly					
received					
Emergency					
Financial					
Aid Grants.					
If funds were					
used to					
discharge					
account					
balances as lost					
revenue using					
institutional					
funds without					
affirmative written consent,					
written consent, do not report					
here, report in 9b					
as unpaid					
student accounts					

	Undergraduate ₆ full-time ₈ Pell grant recipients ₉	Undergraduate ₆ full-time ₈ Non- Pell grant recipients ₁₀	Undergraduate ₆ part-time Pell grant recipients	Undergraduate ₆ part-time Non- Pell grant recipients	Gradua full-tim recipier
receivable or					
other student					
account debts.					

 $^{^6}$ For students in both undergraduate and graduate categories, classify as a graduate student.

Emergency Grants - Min/Max, Calculated Totals, and Averages

- ^
- What percentage of students received emergency grants and how much did students receive in emergency grants by fund type and student type?

 Note: Institutions must provide complete answers to each question.
- a) Complete the following table:

When IPEDS definitions apply (categories labeled with "(IPEDS categories)" in the form), use the same category for each student that is used to report to IPEDS. For the second and third annual HEERF reports (reporting on calendar years 2021 and 2022 in early 2022 and early 2023 respectively), if a student is not reported to IPEDS, for example because they are not enrolled for credit in courses that could lead to an award, then report that student under "Students not categorized in IPEDS." In the third, fourth, and fifth annual HEERF reports "Students not categorized in IPEDS" will no longer be an option in the form and institutions will need to track all of their students (regardless of if they would be included in IPEDS enrollment counts) and categorize them using the IPEDS classification methodology

Emergency Financial Aid Grants Awarded to Students: Report only disbursements related to Emergency Financial Aid Grants including using those grants to satisfy outstanding accounts. Any disbursements unrelated to Emergency Financial Aid Grants should not be included in the reported expenditures

⁷Students that are not considered undergraduate or graduate students, for example, non-credit students.

⁸For students who had multiple enrollment intensities, classify as full-time.

⁹Designate the student as a Pell grant recipient if the student was a Pell grant recipient at any time within the applicable reporting period.

¹⁰Includes non-FAFSA filers.

¹³Do NOT include funds from the Institutional Resilience and Expanded Postsecondary Opportunity (IREPO) funds as part of this annual performance report.

	Undergraduate ₆ full-time ₈ Pell grant recipients ₉	Undergraduate ₆ full-time ₈ Non- Pell grant recipients ₁₀	Undergraduate ₆ part-time Pell grant recipients	Undergraduate ₆ part-time Non- Pell grant recipients	Graduat full-time recipien
Minimum and maximum award Minimum (non-zero amount) combined (combined across HEERF funds) amount awarded to any one student who received any HEERF funds.		Amount \$ 250.00	Amount \$ 250.00	Amount \$ 250.00	Amount \$ 0.00
Minimum and maximum award Maximum combined (combined across HEERF funds) amount awarded to any one student who received any HEERF funds.	Amount \$750.00	Amount \$ 750.00	Amount \$ 750.00	Amount \$750.00	Amount \$ 0.00
HEERF Amount of Grants	Amount \$51,575.00	Amount \$42,200.00	Amount \$27,775.00	Amount \$22,720.00	Amount \$0.00

	Undergraduate ₆ full-time ₈ Pell grant recipients ₉	Undergraduate ₆ full-time ₈ Non- Pell grant recipients ₁₀	Undergraduate ₆ part-time Pell grant recipients	Undergraduate ₆ part-time Non- Pell grant recipients	Graduat full-time recipien
Disbursed What was the amount of grants disbursed to students through all HEERF funds?					
Average HEERF Amount Awarded Among students who received HEERF emergency financial aid grants, what was the average award amount per student?	Amount \$500.73	Amount \$502.38	Amount \$495.98	Amount \$504.89	Amount

⁶For students in both undergraduate and graduate categories, classify as a graduate student.

⁷Students that are not considered undergraduate or graduate students, for example, non-credit students.

 $^{^{8}}$ For students who had multiple enrollment intensities, classify as full-time.

 $^{^{9}}$ Designate the student as a Pell grant recipient if the student was a Pell grant recipient at any time within the applicable reporting period.

¹⁰Includes non-FAFSA filers.

Emergency Grants - Title IV

- 8) What percentage of students received emergency grants and how much did students receive in emergency grants by fund type and student type?

 Note: Institutions must provide complete answers to each question.
- b) Among the students enrolled in your institution, how many were NOT Title IV eligible throughout their enrollment during the reporting period?

 Enrolled Students Not Eligible
 1,278

Based on the Department's Final Regulations issued on May 14, 2021 (86 FR 26608, available at https://www.federalregister.gov/d/2021-10190), students are not required to be eligible for Title IV student financial aid in order to receive HEERF emergency financial aid grants. Title IV eligibility for this question is based on the number of students for whom the institution has received an Institutional Student Information Record (ISIR) plus the number of students who completed any alternative form developed by the institution. In reporting these data, students should be classified as Title IV eligible if they were determined to be Title IV eligible at any point during the reporting period.

- The percentage of students enrolled in your institution who were NOT Title IV eligible throughout their enrollment during the reporting period is Percentage of Enrolled Students Not Eligible 67.41%
- c) Among students who received emergency financial aid grants, how many were NOT Title IV eligible throughout their enrollment during the reporting period?

 Students Not Eligible Who Received Grants
 0
 - The percentage of students who received emergency financial aid grants who were not Title IV eligible throughout their enrollment during the reporting period is Percentage of Students Not Eligible Who Received Grants 0.00%

Emergency Grants - Race/Ethnicity

What percentage of students received emergency grants and how much did students receive in emergency grants by fund type and student type?

Note: Institutions must provide complete answers to each question.

d) What number of students were enrolled, what number received emergency grants, and how much grant aid did the students receive by IPEDS race/ethnicity categories?

Race/Ethnicity (IPEDS categories)	Enrolled student count (unduplicated)	Number of students who received at least one Emergency Financial Aid Grant (unduplicated)	What was the total amount of Emergency Financial Aid Grants disbursed to students through all HEERF funds?	Average HEERF Amount Awarded
American Indian	Count	Number	Amount	Amount
or Alaska Native	19	2	\$ 1,000.00	\$500.00
Asian	Count	Number	Amount	Amount
	7	1	\$ 500.00	\$500.00
Black or African	Count	Number	Amount	Amount
American	284	43	\$ 21,550.0	\$501.16
Hispanic/Latino	Count	Number	Amount	Amount
	379	57	\$ 28,250.0	\$495.61
Native Hawaiian or Other Pacific Islander	Count 1	Number O	Amount \$0.00	Amount
White	Count	Number	Amount	Amount
	872	132	\$ 65,000.0	\$492.42
Two or more races	Count	Number	Amount	Amount
	334	53	\$ 27,970.0	\$527.74
Race/ethnicity unknown	Count 0	Number O	Amount \$ 0.00	Amount
Nonresident alien				

	Count 0	Number 0	Amount \$ 0.00	A
Students not categorized in IPEDS	Count O	Number O	Amount \$ 0.00	Amount

Emergency Grants - Gender and Age

- ^
- What percentage of students received emergency grants and how much did students receive in emergency grants by fund type and student type?

 Note: Institutions must provide complete answers to each question.
 - e) What number of students were enrolled, what number received emergency grants, and how much grant aid did the students receive by IPEDS gender categories?

Gender/Age (IPEDS categories)	Enrolled student count (unduplicated)	Number of students who received at least one Emergency Financial Aid Grant (unduplicated)	What was the total amount of grants disbursed to students through all HEERF funds?	Average HEERF Amount Awarded
Men	Count	Number	Amount	Amount
	607	92	\$ 46,500.0	\$505.43
Women	Count	Number	Amount	Amount
	1,289	196	\$ 97,770.0	\$498.83
Students not categorized in IPEDS	Count O	Number O	Amount \$ 0.00	Amount

f) What number of students were enrolled, what number received emergency grants and how much grant aid did the students receive by IPEDS age categories?

Institutions should follow IPEDS Fall enrollment guidelines (https://nces.ed.gov/ipeds/use-the-data/survey-components/8/fall-enrollment) for when to capture a student's age. For example, institutions operating on a traditional academic year calendar (semester, trimester, quarter, or 4-1-4) report Fall enrollment as of the

institution's official fall reporting date or October 15. Institutions operating on a calendar that differs by program or that enrolls students on a continuous basis (referred to as program reporters) report Fall enrollment as students enrolled any time during the period August 1 and October 31.

Ages 25 and older	Count	Number	Amount	Amount
	550	83	\$41,000.0	\$493.98
Ages 24 and younger	Count	Number	Amount	Amount
	1,345	205	\$ 103,270.	\$503.76
Age not available in administrative records (e.g., IPEDS, FAFSA, etc.)	Count 1	Number O	Amount \$ 0.00	Amount

Institutional Expenditures



a) Provide the total amount of HEERF funds expended during the reporting period on each of the following categories:

Providing additional Emergency Financial Aid Grants to students.

Amount in (a)(1) institutional do... \$0.00

Amount in (a)(2) dollars, if applic... \$0.00

Amount in (a)(3) dollars, if applic... \$144,270.00

Explanatory Notes

The college did not expend any funds to student in calendar year 2023. All student funds were expended in earlier years.

Using Emergency Financial Aid Grants to cover student outstanding account balances for costs such as debt forgiveness, room, board, tuition, or fees.

Amount in (a)(1) institutional do... \$0.00

Amount in (a)(2) dollars, if applic... \$0.00

Amount in (a)(3) dollars, if applic... \$0.00

Explanatory Notes

The college did not expend any funds to student in calendar year 2023. All student funds were expended in earlier years.

Indirect cost recovery/facilities and administrative costs charged on the grants.

Amount in (a)(1) institutional do... \$21,468.00

Amount in (a)(2) dollars, if applic...

Amount in (a)(3) dollars, if applic... \$0.00

Explanatory Notes

Administrative Costs for Heerf funds charged in Calendar Year 2023 to help with cost of administering the grants.

Covering the cost of providing additional technology hardware to students, such as laptops or tablets, or covering the added cost of technology fees.

Amount in (a)(1) institutional do... \$0.00

Amount in (a)(2) dollars, if applic... \$0.00

Amount in (a)(3) dollars, if applic... \$0.00

Explanatory Notes None in 2023

Providing or subsidizing the costs of high-speed internet to students or faculty to transition to an online environment.

Amount in (a)(1) institutional do... \$0.00

Amount in (a)(2) dollars, if applic... \$0.00

Amount in (a)(3) dollars, if applic... \$0.00

Explanatory Notes None in 2023

Subsidizing off-campus housing costs due to dormitory closures or decisions to limit housing to one student per room; subsidizing housing costs to reduce housing density; paying for hotels or other off-campus housing for students who need to be isolated; paying travel expenses for students who need to leave campus early due to coronavirus infections or campus interruptions.

Amount in (a)(1) institutional do... \$0.00

Amount in (a)(2) dollars, if applic... \$0.00

Amount in (a)(3) dollars, if applic... \$0.00

Explanatory Notes None in 2023

Subsidizing food service to reduce density in eating facilities, to provide pre-packaged meals, or to add hours to food service operations to accommodate social distancing.

Amount in (a)(1) institutional do... \$ 37,553.00

Amount in (a)(2) dollars, if applic... \$ 0.00

Amount in (a)(3) dollars, if applic... \$ 0.00

Explanatory Notes

Food costs for students in need in 2023.

Costs related to operating additional class sections to enable social distancing, such as those for hiring more instructors and increasing campus hours of operations.

Amount in (a)(1) institutional do... \$4.512.00

Amount in (a)(2) dollars, if applic... \$ 0.00

Amount in (a)(3) dollars, if applic... \$ 0.00

Explanatory Notes

Classroom equipment for additional medical program classes offered to keep student population down in classrooms.

Construction, Renovation, and Real Property Projects.

The Consolidated Appropriations Act, 2022 (P.L. 117-103), signed into law by President Biden on March 15, 2022, expanded the allowable uses of funds for IHEs that received funds under the HEERF (a)(2) programs (ALN 84.425J; T84.425K; 84.425L; 84.425M). Specifically, IHEs that received HEERF (a)(2) grant funds now may expend them on the acquisition of real property, renovations, or construction related to preventing, preparing for, and responding to the coronavirus. Before commencing any renovations, construction, or real property projects supported by HEERF (a)(2) grant funds, grantees must receive approval for the project from the Department. Include in explanatory notes, title(s) of construction, renovation, and real property projects.

Amount in (a)(2) dollars, if applicable \$53,989.00

Explanatory Notes

Pre-Approved construction to renovate additional space for offices to create better social distancing.

Purchasing, leasing, or renting additional instructional equipment and supplies (such as laboratory equipment or computers) to reduce the number of students sharing equipment or supplies during a single class period and to provide time for disinfection between uses.

Amount in (a)(1) institutional do \$ 14,103.00	Amount in (a)(2) dollars, if applic \$ 0.00	Amount in (a)(3) dollars, if applic. \$0.00
Explanatory Notes None in 2023		
None III 2023		
	staff training in online ins who are providing traini ies.	
Amount in (a)(1) institutional do \$ 0.00	Amount in (a)(2) dollars, if applic \$ 0.00	Amount in (a)(3) dollars, if applic. \$ 0.00
Explanatory Notes None in 2023.		
		//
enable distance learning	enting additional equipm g, or upgrading campus w ng lots or public spaces, e	vi-fi access or extending
Amount in (a)(1) institutional do \$486,777.00	Amount in (a)(2) dollars, if applic \$ 0.00	Amount in (a)(3) dollars, if applications \$0.00
Explanatory Notes Additional Computer Equ	ipment/Software to improve	e Distance Learning
	d enhance WIFI on campus	
coronavirus in accordan Include campus safety and operati	-based practices to monit ace with public health gui ions activities here. To the extent th those activities in the explanatory	delines. at campus safety and operations
Amount in (a)(1) institutional do \$ 365,574.00	Amount in (a)(2) dollars, if applic \$ 0.00	Amount in (a)(3) dollars, if applic. \$0.00
Explanatory Notes HVAC upgrades for Air Q	uality Improvements.	

Conducting direct outreach to financial aid applicants about the opportunity to receive a financial aid adjustment due to the recent unemployment of a family member or independent student, or other circumstances, described in section 479A of the Higher Education Act of 1965.

ESF -	ESF Reporting - HEER - 023023844	1 - Year Four - Page 19 - Review
Amount in (a)(1) institutional do $\$ 0.00$	Amount in (a)(2) dollars, if applic \$ 0.00	Amount in (a)(3) dollars, if applic \$ 0.00
Explanatory Notes		
None in 2023.		
		11
	from all sources. RF Lost Revenue FAQs (March 19, 2 tely included in an estimate of lost n	
Amount in (a)(1) institutional do \$ 0.00	Amount in (a)(2) dollars, if applic \$ 0.00	Amount in (a)(3) dollars, if applic \$0.00
Explanatory Notes None		
Other Uses of (a)(1) Institutional do \$44,964.00	titutional Portion funds.	
Explanatory Notes Established Mental Healt 2023.	th Initiatives to benefit both s	staff and students in
Other uses of (a)(2) or (a)	a)(3) funds, if applicable.	
	Amount in (a)(2) dollars, if applic \$ 0.00	Amount in (a)(3) dollars, if applic \$ 0.00
Explanatory Notes None		
		"
Annual Institutional Exp	penditures for each Progr	ram
Amount in (a)(1) institutional do $$974,951.00$	Amount in (a)(2) dollars, if applic \$53,989.00	Amount in (a)(3) dollars, if applic \$144,270.00

Total of Institutional Annual Expenditures

Amount in all institutional dollars \$1,173,210.00

Lost Revenue

b) Estimate how much of the lost revenue reported above came from revenue lost from each of the following sources:

These categories are the categories described in Question 3 of the HEERF Lost Revenue FAQs (March 19, 2021, available at https://www2.ed.gov/about/offices/list/ope/heerflostrevenuefaqs.pdf).

Academic Resources

Estimated Amount \$ 0.00

Unpaid student accounts receivable or other student account debts (including tuition, fees, and institutional

Estimated Amount \$ 0.00

charges)

Room and board

Estimated Amount \$ 0.00

Enrollment declines, including reduced tuition, fees, and institutional charges

Estimated Amount \$ 0.00

Supported research

Estimated Amount \$ 0.00

Summer terms and camps

Estimated Amount \$ 0.00

Auxiliary services sources

Estimated Amount \$ 0.00

Cancelled ancillary events

Estimated Amount \$ 0.00

Disruption of food service

Estimated Amount \$ 0.00

Dormitory services

Estimated Amount \$0.00

Childcare services

Estimated Amount \$0.00

Use of facilities or venues, including

external events such as weddings, receptions, or conferences (other than facilities

associated with sectarian

instruction or religious worship)

Estimated Amount \$0.00

Bookstore revenue

Estimated Amount \$0.00

Parking revenue

Estimated Amount \$0.00

Lease revenue

Estimated Amount \$0.00

Royalties

Estimated Amount \$0.00

Other operating revenue

Estimated Amount \$0.00

Total (a)(1) lost

revenue funds revenue funds

Total (a)(2) lost Total (a)(3) lost revenue funds

TOTAL LOST REVENUE HEERF

\$0.00

\$0.00

\$0.00

\$0.00

Estimated amounts need to sum to amounts reported in 9a

Briefly describe the "other operating revenue" reported above:

Brief description

Enrollment - Academic

10) Provide the unduplicated count of students who were enrolled at least once as a degree/certificate seeking student within the reporting period and their enrollment status at the end reporting period. The three statuses (completed, withdrawn, and still enrolled) need to add up to the total number of students enrolled.

Enrollment status for all degree/certificate-seeking students for the current reporting period

a) Complete the following table for the applicable reporting period

	Number of degree/certificate seeking students	Number of degree/certificate seeking students who completed a program at your institution during the reporting period	Number of degree/certific seeking stude who did no complete dur the reportin period but we still enrolled your instituti (i.e., last enrollment record at the of the reportin period is not withdraw record.
Academic level UNDERGRADUATE STUDENTS For students in both undergraduate and graduate categories, classify as a graduate student	Number 1,120	Number 390	Number 675
Academic level GRADUATE STUDENTS For students in both undergraduate and graduate categories, classify as a graduate student	Number 0	Number O	Number O
Pell grant status (undergraduates only) PELL GRANT	Number 612	Number 245	Number 348

	844 - Year Four - Page 19 - I	CVICW
Number	Number	Number
508	145	327
Number	Number	Number
727	311	398
Number	Number	Number
393	79	277
	Number 508 Number 727	Number 508 Number 145 Number 727 Number 311

Enrollment - Race

10) Provide the unduplicated count of students who were enrolled at least once as a degree/certificate seeking student within the reporting period and their enrollment status at the end reporting period. The three statuses (completed, withdrawn, and still enrolled) need to add up to the total number of students enrolled.

Enrollment status for all degree/certificate-seeking students for the current reporting period

a) Complete the following table for the applicable reporting period

	Number of degree/certificate seeking students	Number of degree/certificate seeking students who completed a program at your institution during the reporting period	Number of degree/certific seeking studer who did not complete duri the reporting period but we still enrolled a your institutio (i.e., last enrollment record at the e of the reporting period is not withdraw record.
Race/ethnicity (IPEDS categories) AMERICAN INDIAN OR ALASKA NATIVE	Number	Number	Number
	12	6	6
Race/ethnicity (IPEDS categories) ASIAN	Number	Number	Number
	7	5	2
Race/ethnicity (IPEDS categories) BLACK OR AFRICAN AMERICAN	Number	Number	Number
	169	32	126
Race/ethnicity (IPEDS categories) HISPANIC/LATINO	Number	Number	Number
	220	93	119
Race/ethnicity (IPEDS categories) NATIVE HAWAIIAN OR OTHER PACIFIC ISLANDER	Number	Number	Number
	1	1	O

Race/ethnicity (IPEDS categories) WHITE	Number	Number	Number
	514	196	291
Race/ethnicity (IPEDS categories) TWO OR MORE RACES	Number	Number	Number
	197	57	131
Race/ethnicity (IPEDS categories) RACE/ETHNICITY UNKNOWN	Number	Number	Number
	O	O	O
Race/ethnicity (IPEDS categories) NONRESIDENT ALIEN	Number	Number	Number
	O	O	O

Enrollment - Gender/Age

10) Provide the unduplicated count of students who were enrolled at least once as a degree/certificate seeking student within the reporting period and their enrollment status at the end reporting period. The three statuses (completed, withdrawn, and still enrolled) need to add up to the total number of students enrolled.

Enrollment status for all degree/certificate-seeking students for the current reporting period

a) Complete the following table for the applicable reporting period

	Number of degree/certificate seeking students	Number of degree/certificate seeking students who completed a program at your institution during the reporting period	Number of degree/certifica seeking studen who did not complete durin the reporting period but wer still enrolled a your institutio (i.e., last enrollment record at the er of the reportin period is not a withdraw record
Gender (IPEDS categories) WOMEN	Number	Number	Number
	762	235	486
Gender (IPEDS categories) MEN	Number	Number	Number
	358	155	189
Age (IPEDS categories) AGES 25 AND OLDER	Number	Number	Number
	324	122	182
Age (IPEDS categories) AGES 24 AND YOUNGER	Number	Number	Number
	795	268	492
Age (IPEDS categories) AGE NOT AVAILABLE IN ADMINISTRATIVE RECORDS (E.G., IPEDS, FAFSA, ETC.)	Number	Number	Number
	1	1	O

FTE Positions

Provide the number of full-time equivalent (FTE) positions as of the listed reporting dates by IPEDS categories. (The number of FTE positions includes all staff regardless of whether the position is funded by Federal, State, local, or other funds—including instructional and non-instructional staff and contractors—and equals the sum of the number of full-time positions plus the full-time equivalent of the number of part-time positions).

Instructional Staff

An occupational category that is comprised of staff who are either: 1) Primarily Instruction or 2) Instruction combined with research and/or public service. The intent of the Instructional Staff category is to include all individuals whose primary occupation includes instruction at the institution.

Full-time equivalent (FTE) positions as of November 1, 2023

51

Non-Instructional Staff

Full-time equivalent (FTE) positions as of November 1, 2023

101

Accreditor Approval



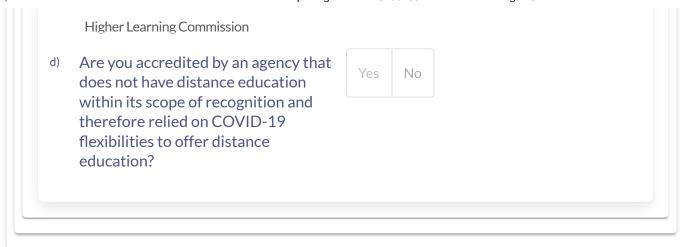
a) Did your institution receive temporary approval from your primary accreditor to offer distance education?



b) Did your institution receive permanent approval from your primary accreditor to offer distance education?



 Provide the name of your institution's primary accreditor that provided temporary and/or permanent approval



Site Resources

- About the Data
- Grantee Help
- ♣ Data Download
- API Documentation
- Glossary
- **ESF** Contacts
- About the Data

- API Documentation
- Glossary
- **ESF** Contacts



www.covid-relief-data.ed.gov An official website of the Department of Education

Website Policies

Looking for U.S. government information and services? Visit USA.gov Looking for U.S. government information and services? Visit USA.gov

U.S. Department of Education

Contact Us
1-800-USA-LEARN

U.S. Department of Education

